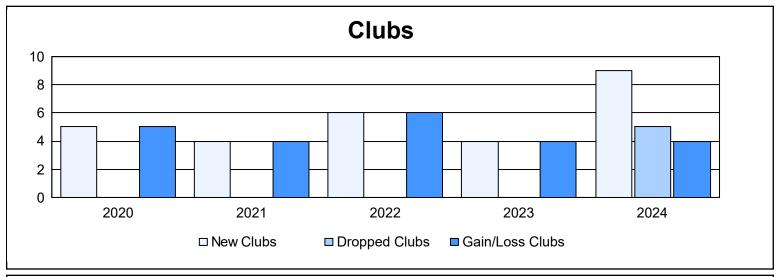
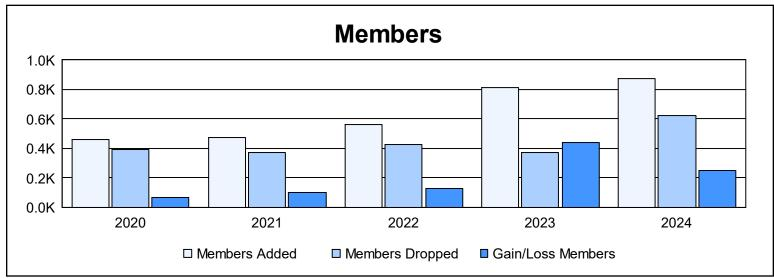
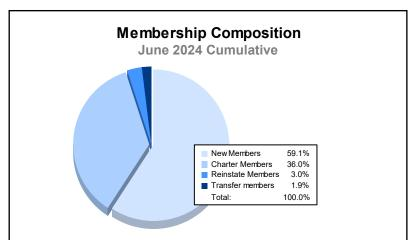
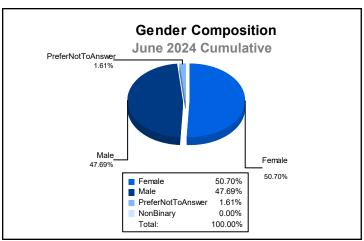
District 309 As of June 2024 Cumulative

Year	New Clubs	Dropped Clubs	Gain/ Loss Clubs	New Members	Charter Members	Reinstate Members	Transfer Members	Total Member Added	Total Members Dropped	Gain/ Loss Members
2019-2020	5	0	5	280	138	35	9	462	392	70
2020-2021	4	0	4	280	138	48	8	474	373	101
2021-2022	6	0	6	292	236	27	4	559	428	131
2022-2023	4	0	4	584	203	23	5	815	372	443
2023-2024	9	5	4	516	314	26	17	873	625	248
Average	6	1	5	390	206	32	9	637	438	199









MBR0065 Page 2 of 2 9/11/2024 1:38:07PM